COMBi-WR4

Pedestrian Reach Stacker

The first purpose built pedestrian reach stacker combining innovative features, effortless operation and safety.





Patented Multi-Position Tiller Arm



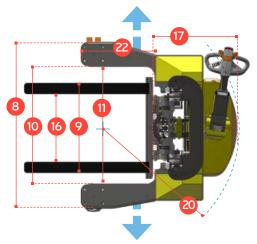


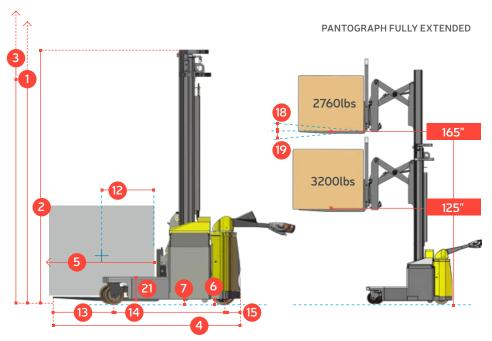




COMBi-WR4 Pedestrian Reac

Pedestrian Reach Stacker





REF.	DESCRIPTION	STD. OPTIONAL		
1a	Max. Lift Height	118"	165"	193"
1b	Free Lift Height	35½"	59"	73"
2	Height Mast Closed	83"	106"	120"
3	Max. (Mast Raised)	165"	213"	240"
4	Overall Length	77"		
5	Fork Travel	23"		
6	Ground Clearance Under Mast	3"		
7	Ground Clearance to Center of Wheelbase	2"		
8	Width	59½"		
9	Outside Spread of Fork Arms	32"		
10	Track Front	51"		
11	Frame Opening	411/2"		
12	Load Center Distance	24"		
13	Overhang Front	26"		
14	Wheelbase	44"		
15	Overhang Back	7"		
16	Fork Side Shift	3" Left / 3" Right		
17	Length from Face of Fork	34½"		
18	Fork Backward Tilt	3°		
19	Fork Forward Tilt	3°		
20	Minimum Outside Radius	53"		
21	Leg Height	11"		
22	Leg Length	21"		
Α	Capacity	3,200 lbs @ 125" Lift		
В	Unladen Weight	5,700 lbs 6,000 lbs 6,200 lbs		
C	Maximum Ground Speed	3¾ mph		
D	Gradeability	5 %		
E	Battery Capacity	24V / 270 Ah		
F	Fork Section	11∕₂" x 4" x 42"		
G	Front Tire x 4 (Polyurethane)	OD 8" / Width 2"		
Н	Rear Tire (Vulkollan)	OD 10" / Width 3"		
- 1	Standard Color	Yellow & Gray		
J	AC Electric Traction Motor	24V / 3.35 HP		
		2011/17/10		

Standing to the side of the stacker eliminates the risk of being trapped or crushed whilst allowing the Combi-WR4 to operate in very narrow aisles.

International Application No. PCT/EP2012/067238 Multi Position Tiller; GB Patent No. 2531778; International Patent Application No. PCT/EP2015/074906.

Superior safety with Combilift's patented

The tiller arm can be turned to the left or right to allow the operator to remain at the side. This enables full visibility of the load and forks, while maintaining full steering control, providing greater awareness of the surroundings for

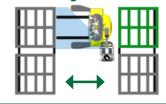
Multi-Position Tiller Arm

enhanced overall safety.

Features Include:

- Pantograph
- Power Steering
- AC Motor Technology
- Multi-Directional
- 47" High Load Back Rest
- Rear Wheel Drive
- 3/3" Side Shift
- Patented Multi-Position Tiller Arm

Distributed by:



Using Combi-W

24V / 6.7 HP

COMBILIFT HAS A POLICY OF CONTINUOUS PRODUCT DEVELOPMENT AND RESERVES THE RIGHT TO ALTER SPECIFICATIONS WITHOUT PRIOR NOTICE. SPECIFICATIONS AND/OR DIMENSIONS MAY VARY FROM THOSE ILLUSTRATED IN SOME COUNTRIES.

K AC Electric Pump Motor